


SATURN

TO USE IN THE RETIREMENT HOME

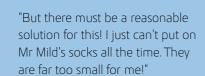


This is Mr Schmidt, former software developer! Since living in a retirement home, he is constantly finding the wrong garments in his laundry

"Why is this happening all the time? I always find socks or other pieces of clothing belonging to other people amongst my freshly washed clothes!"

He asks his retirement home's laundry service why this happens again and again. Mr Butz at the laundry explains as follows:

"I am really sorry, Mr Schmidt. Everything is constantly going haywire in our laundry. Thousands slips of paper and each one belongs to one single textile. This simply can't be sorted out at the end. Unfortunately, sometimes garments simply disappear."







Mr Butz tries to calm down Mr Schmidt, who is upset, but this one just turns around and leave. Mr Schmidt is not satisfied with the answer. Therefore, he decides to find out how this problem could be solved.



He feels sorry for the laudry Manager. How many people asks every day for their clothes? How many people complains about missing clothes? And Mr Butz can give noone any information about their clothes.

As searching, Mr Schmidt encountered a great solution: **SATURN**. A software that concentrate every laundry information about customer, wearer, garment, also logically re-sorts, and unmake the chaos of the laundry.

With this knowledge, he went to the laundry to tell Mr Butz about it.

"Hello, Mr Butz! I think I have the solution to your problems! Do you know about SATURN? This software manages and sorts your washing in a structured way. It will always deliver the right laundry to me in the retirement home!"



Mr Butz is interested and looks at the information.

"This is really great! No tiresome slips of paper anymore, no lost or wrongly sorted textiles – my customers will be happy indeed. And this is also for us a facilitation for sure!"



You feel concerned by this and are experiencing similar problems in everyday work?
Then THERMOTEX has the solution for you:
The coordination centre for your laundry - SATURN!

Digitalise your operations in combination with data matrix, barcode and/or RFID technology.

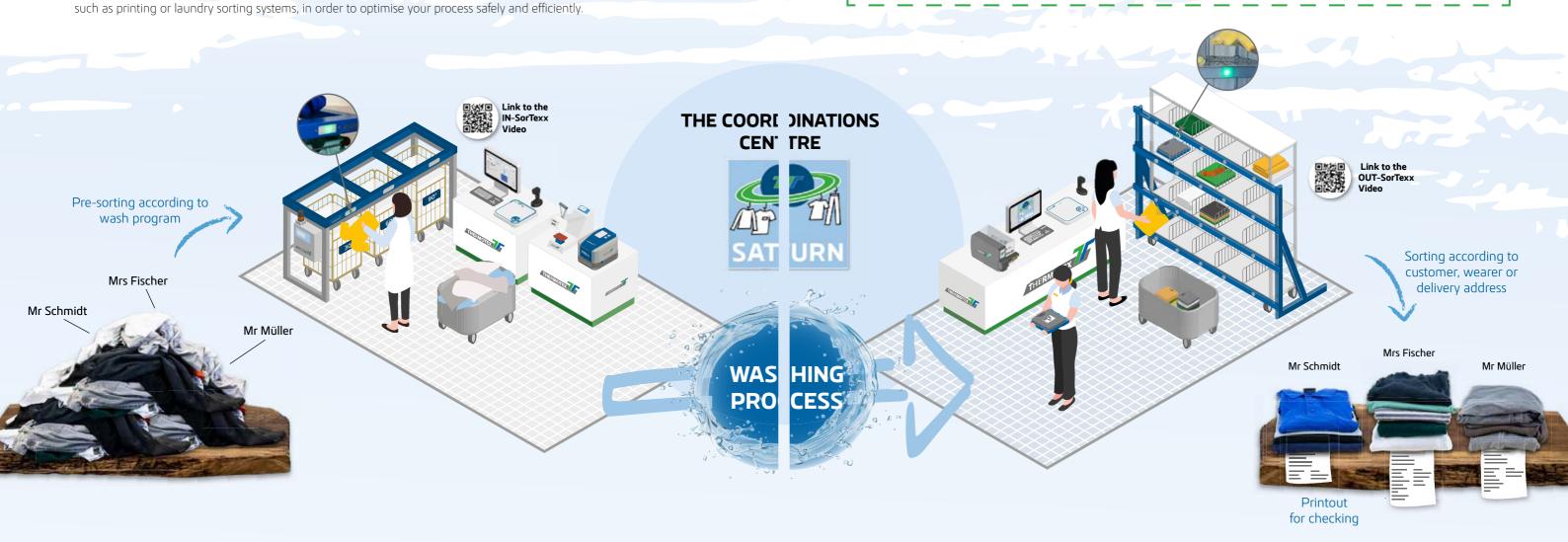


2

OVERVIEW OF THE BENEFITS

- ✓ structured presentation of data (tree structure)
- ✓ efficient optimisation of processes via software: saving work and costs
- ✓ slips of paper no longer necessary: digital archiving
- ✓ transparency and data record throughout the entire process
- ✓ precise tracking of individual garments

- ✓ greater certainty and fewer complaints
- ✓ avoids errors (laundry entry and exit) and reduces error sources
- ✓ can be configured individually and customer specific
- ✓ automated label and receipt printing
- ✓ flexible user and rights management with password protection



DIRTY LAUNDRY SORTING IN ENTRY

SATURN IN USE


THE COORDINATION CENTRE FOR LAUNDRY LOGISTICS

Create full transparency in your process flow! SATURN supports your processes, increasing your

productivity and efficiency. In addition, you get a simple, statistical overview of each garment, each wearer and each customer. Combine SATURN individually with THERMOTEX products,

IN-SorTexx

- sorting laundry depending on wash programs
- iii simple and fast sorting of the garments through optical and / or acoustic signals
- servey limit and threshold values according to garment wash cycles
- El flexible use for shelves, containers or collectors





CLEAN LAUNDRY SORTINGAT LAUNDRY EXIT

OUT-SorTexx

- iii simple sorting per customer, wearer or delivery address (dynamic or static)
- ∴ output document ensures transparency and security
- ::: statistics documentation to be sent as PDF file or printout







Delivery address 3

Wearer 3

1x Trousers (blue)

ID: 00100213 Receipt date: 20.11.2018

GENERAL INFORMATION

SATURN basic installation:

- SATURN licence for 5 workstations
- installation and configuration by remote service
- project planning, instruction and training by remote service

OPTIONAL (additional costs)

- ::: service and maintenance contract
- ::: updates
- ∷ data transfer
- ::: additional licences for further workstations
- iii local support: Installation and configuration or project planning and training

Hans Müller

data matrix and/or barcode and scanner



transponder and reading system (HF or UHF technology)

FIRST INSTALLATION PROCESS

Step 1:

Program installation and configuration by support

Step 2: SATURN training

by distance learning or on-site (additional charge)

Step 3: Transfer or first installation of database by tree structure

a) Self-installation: create a customer profile, delivery addresses and wearers

b) Assisted by Support by remote service or on site (additional charge)

Step 4: Database grows by adding independently further data such as customers, delivery addresses, wearers and garments



NEW CUSTOMER TO BE ENTERED?

INSTALLATION PROCESS

The client base - adding customer to SATURN





Client base

Add new customer

Enter customer data:

- ::: client number
- iii name, street, postcode, town, country
- ::: contact, phone, fax, mail
- ::: compartment numbers (Box)



*Compulsory field

Label configuration can be created individually for:

- :::: label
- ::: name label

CAN BE CONFIGURED INDIVIDUALLY AS PER CUSTOMER REQUIREMENT

Delivery address 1

Wearer 1

STANDARD STRUCTURE

OF DATABASE

Client

Delivery address 2

Wearer 2

Laundry list

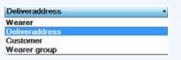
Vest

Trousers

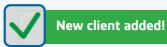
::: receipt

Sorting criteria:

- ::: can be set for pre-sorting, sorting at exit and removal process ("empty SorTexx")
- sorting criteria:



Adding logo



FUNCTIONS AND FEATURES

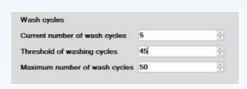


- iii multi-lingual: DE, FR, EN, IT, NL, PL
- **explicit IDs** for barcodes and transponders
- dynamic or static sorting possible
- automatic printing of name and identification labels with individualised layouts
- specific configuration of **exit filters** (which criteria for sorting and/or emptying?)

Deliveraddress	•
Wearer	
Deliveraddress	
Customer	
Wearer group	

- detailed information on laundry items (type,
- size, washing process, pattern, colour, etc.)
- iii photograph of laundry item (e.g. when damaged)
- iii differentiation of folded or hanging laundry in exit process
- monitoring number of wash cycles

(current, threshold value, maximum value)



evaluation of customers, delivery addresses,

wearers and garments







♠ NEW DELIVERY ADDRESS TO BE ENTERED?

INSTALLATION PROCESS

The client base – add new delivery address







Client base → Delivery address

Select delivery address to customer



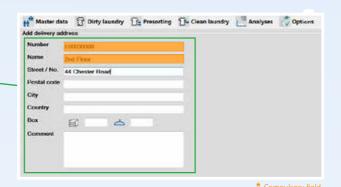


+ Add new delivery address

Enter customer data:

- :::: number
- iii name, street, postcode, town, country
- :::: compartment numbers (Box)







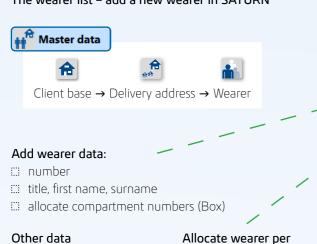




NEW WEARER TO BE ENTERED?

INSTALLATION PROCESS

The wearer list – add a new wearer in SATURN



:::: customer ::: delivery address

::: wearer group

::: wearer category


Other data

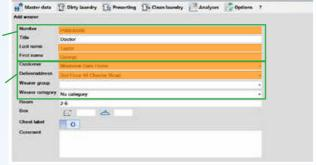
:::: room

::: compartment number

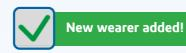
iii items for ironing ::: chest label

:::: comment





* Compulsory field



NEW TEXTILE TO BE ENTERED? INSTALLATION PROCESS

The laundry list - link the textile with SATURN





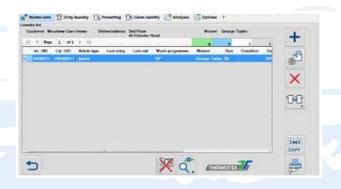






Client base → Delivery address → Wearer → Laundry list

Open the wearer's laundry list, which the textile is to be assigned to.





Add new article/laundry item

Read ID

- → Barcode: allocated automatically
- → Transponder: also read with antenna

Enter laundry data:

- ::: articel type
- ::: wash programme iii items for ironing
- ::: composition ::: pattern
- ::: comment
- ::: size
- ::: picture
- ::: condition ::: color

Wash cycles

- ::: current number of wash cycles
- ::: threshold of washing cycles
- ::: maximal number of wash cycles

Textile is entered in SATURN



heat seal label (with transponder) onto the textile

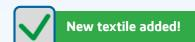


- → enter more articles
- → copy articles
- → multiple copy function for articles

YOU CAN START SORTING NOW!









YOUR CONTACT PERSON FOR QUESTIONS ABOUT SATURN



Markus Bucher Head of Identification Technology / Technical Sales / Technical Support +49 781 9616-44 mbucher@thermo-tex.de



Guillaume Durst Project leader +49 781 9616-62 gdurst@thermo-tex.de



Thomas Baumann Project leader +49 781 9616-159 tbaumann@thermo-tex.de



Frederic Scheffer Technical service +49 781 9616-646 fscheffer@thermo-tex.de

TECHNICAL SUPPORT



Thomas Sengel Team Leader, Technical Support Germany / International +49 781 9616-36 hotline@thermo-tex.de



Raphael Winckel Technical Support France / Germany / International +49 781 9616-16 hotline@thermo-tex.de

OUT-SorTexx



SATURN IN COMBINATION

WITH THERMOTEX PRODUCTS









RFID tunnel antenna scanning systems for bulk logging

